

Canvas Guide: Uploading AACU Value Rubrics into a Canvas Course

Overview

The AACU Value Rubrics are provided with permission to SU faculty for use in Canvas courses. After <u>downloading the rubrics</u>, follow the instructions below to upload these rubrics into your Canvas course.

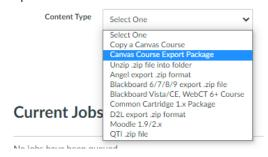
Upload Rubrics into Your Canvas Course

From your Home page, click **Import Existing Content** from the right-hand side bar:

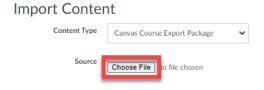


Choose the Canvas Course Export Package option from the Content Type drop-down menu:

Import Content



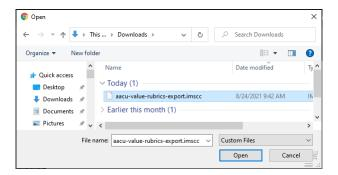
Locate the **Choose File** button to browse for your Canvas Course Export Package. A popup window will appear in your browser.



...continued on next page

SEATTLEU

Choose the aacu-value-rubrics-export.imscc file and click the Open button:



Click the box for **Select specific content** [1] and then click the **Import** button [2]:

Import Content Content Type Canvas Course Export Package Source Choose File | aacu-value-ru...-export.imscc Content | All content | Select specific content | Options | Adjust events and due dates Cancel | Import | 2

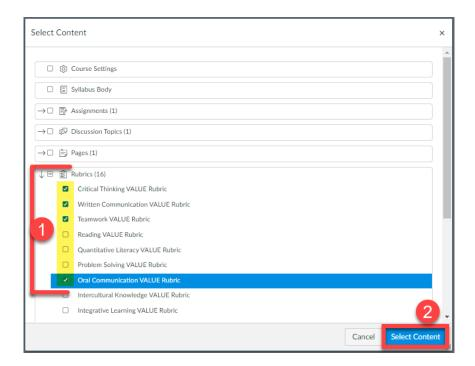
After the file has uploaded, click the **Select Content** button:

Content Type	Select One	~		
Current Jobs				

...continued on next page



Click the arrow next to Rubrics to expand the list. Then use the check boxes to select the rubrics you'd like to import [1], and then click the **Select Content** button [2]. The rubrics will be uploaded to your Canvas course.



Use Rubrics in Your Canvas Course

Please see the **Grading with Rubrics** section of the Faculty Canvas Tutorials webpage in the CDLI Help <u>Center</u> for information about using these rubrics in your Canvas course.

Revision History

Version	Date	Description of change	Author
1.0	10/14/15	Initial version	M. Anthoney
2.0	12/15/15	Revised for New Canvas UI	M. Anthoney
3.0	09/06/16	Revised for CDLI Help Center	M. Anthoney
4.0	08/24/21	Revised for CDLI Website	M. Otis